

MF750T05 Macerating Toilet System



FEATURES:

- 36 feet Max. Vertical Discharge
- 328 feet Max. Horizontal Discharge
- 4 Versatile Water Inlets
- 11/2" Dual Use Vent Pipe
- Sewage Outlet With Built-in Check Valve

SPECIFICATIONS:

- **Dimension:** 17 ⁵/₁₆ "L * 11 ⁷/₁₆ "H * 7 ¹/₁₆ "W
- Power Factor: 0.85
- Insulation Class: 155(F)
- Speed: 3900 RPM
- Power Consumption: 750 W
- Supply Voltage: 110V-60Hz
- Sound Pressure Level: <55 db(A)
- Enclosure Class: IP 55
- Max. Flow: 150L/min
- Start Level: 80mm
- Stop Level: 30mm
- Cable Length: 39 3/8"

TWO-PIECE TOILET

FEATURES:

- Rear Discharge Two-Piece Toilet
- Chair-Height (16 1/2")
- Tornado Rimless Flushing
- 18 1/2" Comfortable Elongated Bowl
- Left-Handed Flush Lever

SPECIFICATIONS:

- **N.W:** 100.4 LB
- Dimension: 23 ⁵/₈"L * 29 ¹/₂"H * 15 ³/₄"W
- Trap Type: P-trap
- Flush Type: Rimless Flush
- Flush Rate: 1.28GPF
- Waste Outlet: Wall
- Seat Shape: Elongated
- Installation Type: Floor Mounted
- Quality Assurance: Limited 2-Year

(+1) 626-670-9903





PACKAGE INCLUDED:



Toilet Bowl



Floor Mounting Kit



Extension Pipes



Water Tank (Fill Valve And Flapper Kit Pre-installed)



Tank-To-Bowl Gasket



Flush Lever



Toilet Seat



Macerator Pump



Adapter



Seat Mounting Kit

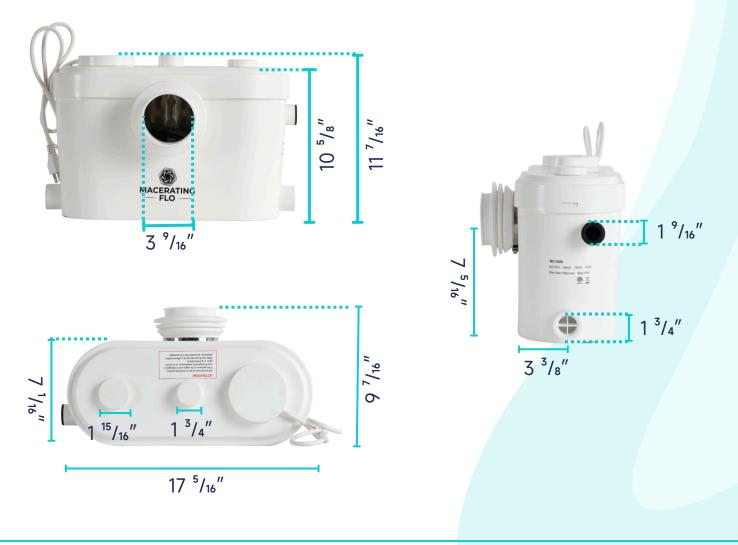


Pump Fittings

(+1) 626-670-9903




| | Pump | Bowl | Water Tank | Toilet Seat | Extension Pipes |
|----------|-----------------------------------|---------|---------------|----------------|--------------------|
| Material | Stainless Steel, Polypropylene | Ceramic | Ceramic | Ceramic | Polypropylene |
| Color | White | White | White | White | White |
| Weight | 14.3 LB | 61.1 LB | 31.3 LB | 4.2 LB | 2.3 LB |



(+1) 626-670-9903






(+1) 626-670-9903



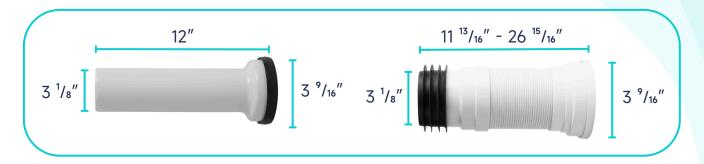
ABOUT WATER INLETS:



(+1) 626-670-9903



EXTENSION PIPES:



WATER TANK CONNECTION KIT:



(+1) 626-670-9903